

Fluval is the leading name in home aquatics. Now, combined with Italian design expertise, the Fluval range of aquariums and co-ordinating furniture brings together everything you need to create a stylish, living feature in your home.

# stylish

# FLUAL ITALIAN DESIGNER COLLECTION

# Roma



The clean, stylish lines of the Fluval Roma rectangular aguarium reflect today's modern interiors

# Vicenza



The Fluval Vicenza bow-fronted aquarium adds a graceful dimension to flat walls

# Venezia




Dull corners are filled with light and life with the stunning Fluval Venezia corner aquarium

### contonto

Fluval Roma Collection	4
Fluval Vicenza Collection	8
Fluval Venezia Collection	12
eatures	16
Components	17
Creating the look	18
Choosing the right location	20
Room planning	22

simple

stunning



4 | designeraquariums | FUVAL | designeraquariums | 5





Remember exploring rock pools when you were young? Childhood is often where our fascination for the underwater world begins and, for most of us, it never ends. Bringing that world into our home is easy with Fluval and the Roma Collection makes it possible for anyone to create a living, breathing work of art which not only provides a fabulous insight into the natural world, but also co-ordinates with today's modern interiors. With a choice of 4 sizes there's a model to suit even small spaces and tight budgets.

## Fluval Roma Aquariums\*

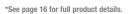
The Roma 90 and 125 are powered by a Fluval Internal Filter. The Roma 200 and 240 are powered by a Fluval External Filter.

All aquariums are made of glass and are manufactured under strict conditions to ensure quality, strength and durability. Fluval Roma aquariums must only be used with the equivalent Fluval Roma cabinets.

# Canopy\*

The canopy is finished in black and comes with a choice of light oak or silver trim to co-ordinate with the cabinet colour of your choice. Roma canopies feature scored cutout sections at the rear for external filter hose connections and power cables 2.

Roma cabinets are designed to completely co-ordinate with Roma aquariums. Every cabinet has 2 reversible doors, allowing you to choose the one to match your colour scheme at initial construction. Stylish flush doors have push release opening. Cabinet colour options are as shown above: Light Oak/Mocha and Black/Silver.







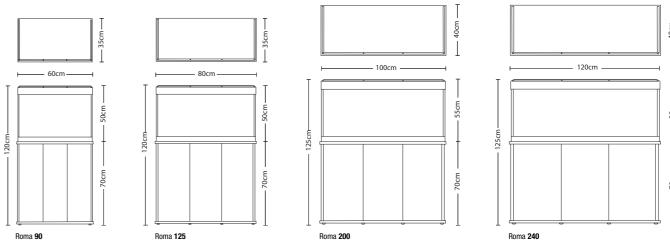












			LIGHT OAK/ Mocha	BLACK/ Silver							
Model NO	Capacity*	Aquarium CODE	Cabinet	Cabinet CODE	Aquarium DIMENSIONS W x D x H (cm)	Cabinet DIMENSIONS W x D x H (cm)	Fluval Filter INCLUDED	Fluval Heater INCLUDED	T8 GLO Lighting INCLUDED	Fish stock	ing level** Coldwater
90	90	15400	15402	15403	60 x 35 x 50	60 x 35 x 70	2 Plus Internal	100W Tronic	2 x 18" 15W GLO lamps	38cm	25cm
125	125	15410	15412	15413	80 x 35 x 50	80 x 35 x 70	3 Plus Internal	150W Tronic	2 x 24" 20W GLO lamps	50cm	33cm
200	200	15420	15422	15423	100 x 40 x 55	100 x 40 x 70	205 External	200W Tronic	2 x 36" 30W GLO lamps	80cm	53cm
240	240	15430	15432	15433	120 x 40 x 55	120 x 40 x 70	305 External	300W Tronic	2 x 42" 40W GLO lamps	96cm	64cm

<sup>\*</sup> Capacity shown is total volume of empty tank (without gravel or decorations). Based on external dimensions.

Fluval Aquariums
Fluval aquariums come complete with the equipment needed to set up a new aquarium and prepare it for the addition and maintenance of fish (fish, gravel, plants and decorations not included). As well as the filter, heater and lights shown in this chart, all sets also include Nutrafin water treatments, Nutrafin tropical fish food, an LCD digital thermometer and a Fluval Aquarium Care Guide. See page 17 for product details.

<sup>\*\*</sup> Stocking levels based on 1cm of tropical fish per 2 litres of water OR 1cm of coldwater fish per 3 litres of water. Measurements calculated on body length, excluding tail fins. Recommendation based on actual water volume allowing for gravel, etc.



8 | designeraquariums | FLUVAL | designeraquariums | 9

Starting a new aquarium is an exciting experience and the waterscapes you create can be as different and diverse as the fish and plants you choose to keep in it. With a choice of 2 sizes the Vicenza bow fronted aquarium brings Italian style into your home and is the perfect way to display your aquatic creation, whether it's cool and minimal or lush and exotic.

# ${\bf Vicenza\ Aquariums}^*$

The Vicenza 180 and 260 are powered by a Fluval External Filter.

The filter hoses connect directly through the aguarium base in an innovative feature which means less clutter and less mess 1. Without any bulky external connections the whole unit can fit flush to the wall.


All aquariums are made of glass and are manufactured under strict conditions to ensure quality, strength and durability. Fluval Vicenza aquariums must only be used with the equivalent Fluval Vicenza cabinets.

## Canopy\*

The canopy is finished in black and comes with a choice of light oak or silver trim to co-ordinate with the cabinet colour of your choice. Vicenza canopies house a powerful GLO T5 high output lighting system, easily controlled with the integrated light timer 2 .

## $\textbf{Cabinets}^*$

Vicenza cabinets are designed to completely co-ordinate with Vicenza aquariums. Every cabinet has 2 reversible doors, allowing you to choose the one to match your colour scheme at initial construction. Stylish flush doors have push release opening. Cabinet colour options are as shown above: Light Oak/Mocha and Black/Silver













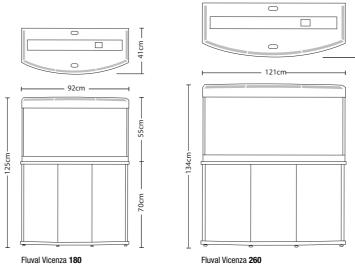














Fluval Vicenza BLACK/SILVER		LIGHT OAK	K/MOCHA									
Model NO		Aquarium	Cabinet	Aquarium	Cabinet	Aquarium DIMENSIONS	Cabinet DIMENSIONS	Fluval Filter	Heater INCLUDED	T5 GLO Lighting	Fish stocking level**	
140	(ETTIEO)	OODL	CODE	CODE	OODL	W x D x H (cm)	W x D x H (cm)	"WOLODED	III III III III III III III III III II	INGEODED	Tropical	Coldwater
180	180	15301	15302	15311	15312	92 x 41 x 55	92 x 41 x 70	205 External	200W Heater	2 x 22" 24W GL0 lamps	76cm	51cm
260	260	15321	15322	15331	15332	121 x 46 x 64	121 x 46 x 70	305 External	300W Heater	2 x 34" 39W GLO lamps	110cm	74cm

<sup>\*</sup> Capacity shown is total volume of empty tank (without gravel or decorations).

## Fluval Aquariums

Fluval aquariums come complete with the equipment needed to set up a new aquarium and prepare it for the addition and maintenance of fish (fish, gravel, plants and decorations not included). As well as the filter, heater and lights shown in this chart, all sets also include Nutrafin water treatments, Nutrafin tropical fish food and a Fluval Aquarium Care Guide. See pages 17 for product details.

www.hagen.com FUVAL designeraquariums | 11 10 designeraquariums FUVAL www.hagen.com

<sup>\*\*</sup> Stocking levels based on 1cm of tropical fish per 2 litres of water OR 1cm of coldwater fish per 3 litres of water. Measurements calculated on body length, excluding tail fins. Recommendation based on actual water volume allowing for gravel, etc.



# perfect space



12 designeraquariums FLUVAL www.hagen.com

The Venezia corner aquarium is guaranteed to make a stunning addition to any interior space. Corners are sometimes neglected areas, but they come to life with the addition of the Fluval Venezia, giving an unrivalled view of the aquarium from all angles. Venezia is available in 2 sizes and includes the largest aquarium in the Fluval range.

# Venezia Aquariums\*

The Venezia 190 and 350 are powered by a Fluval external filter.

The filter hoses connect directly through the aquarium base in an innovative feature which means less clutter and less mess 1. Without any bulky external connections the whole unit can fit flush into the corner.

All aquariums are made of glass and are manufactured under strict conditions to ensure quality, strength and durability. Fluval Venezia aquariums must only be used with the equivalent Fluval Venezia cabinets.

# Canopy\*

The canopy is finished in black and comes with a choice of light oak or silver trim to co-ordinate with the cabinet colour of your choice.

Venezia canopies† house a powerful GLO T5 high output lighting system, easily controlled with the integrated light timer

# Cabinets\*

Venezia cabinets are designed to completely co-ordinate with Venezia aquariums.

Every cabinet has 2 reversible doors, allowing you to choose the one to match your colour scheme at initial construction. Stylish flush doors have push release opening. Cabinet colour options are as shown above: Light Oak/Mocha and Black/Silver

\* See page 16 for full product details †Venezia 350 also uses 2 additional standard T5 light tubes









Black/Silver

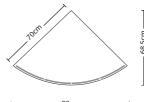


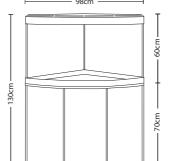




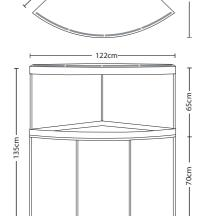








Fluval Venezia 190



Fluval Venezia 350



Flu	<i>ı</i> al											
Venezia		BLACK/SILVER		LIGHT OAK/MOCHA								
Model NO		Aquarium CODE	Cabinet	Aquarium CODE	Cabinet	Aquarium DIMENSIONS	Cabinet DIMENSIONS	Fluval Filter	Heater INCLUDED	T5 GLO Lighting	Fish stock	ing level*
						W x D x H (cm)	W x D x H (cm)				Tropical	Coldwa
190	190	15341	15342	15351	15352	98 x 70 x 60	98 x 70 x 70	205 External	200W Heater	2 x 22" 24W GLO lamps	81cm	54cm
350	350	15361	15362	15371	15372	122 x 87 x 65	122 x 87 x 70	405 External	300W Heater	2 x 34" 39W GLO lamps 2 x 12" 8W GLO lamps	149cm	79cm

<sup>\*</sup> Capacity shown is total volume of empty tank (without gravel or decorations). Based on external dimensions.

### Fluval Annariume


Fluval aquariums come complete with the equipment needed to set up a new aquarium and prepare it for the addition and maintenance of fish (fish, gravel, plants and decorations not included). As well as the filter, heater and lights shown in this chart, all sets also include Nutrafin water treatments, Nutrafin tropical fish food and a Fluval Aquarium Care Guide. See pages 17 for product details.

<sup>\*\*</sup> Stocking levels based on 1cm of tropical fish per 2 litres of water OR 1cm of coldwater fish per 3 litres of water. Measurements calculated on body length, excluding tail fins. Recommendation based on actual water volume allowing for gravel, etc.

# **Features**









# **Canopies**

- Easy access multi-panel canopy
- Includes built-in, programmable light timer to regulate illumination periods.\*
- Twin GLO aquarium lighting
- Scored cutouts for external filter hose connections, if required
- Choice of light oak or silver trim colour



Choice of trim colou



Fluval Roma



Fluval Vicenza



Fluval Venezia

# **Aquariums**

- All aquariums constructed using high quality machine cut glass
- Co-ordinating black base
- Specially machined with filter inlets and outlets to connect directly through the aquarium base\*
- · Black silicone edges
- Manufactured under strict quality controlled conditions



Unique filter connections

# **Components**

Each Fluval aquarium set contains a selection of the worlds best selling aquarium products







# **FLUVAL**

### Internal Filters

(included with Roma models 90 and 125)
Discreet, but powerful, the Fluval Plus
internal filter combines mechanical,
biological and chemical filtration within a
fully submersible unit. Operates quietly and
effectively, removing both solid and liquid
wastes. Simple to install and maintain.

# <sup>2</sup> FLUVAL

## **External Filters**

(included with Roma models 200, 240. Vicenza 180, 260 and Venezia190, 350)
The Fluval external filter is powerful and reliable. Its multi-stage system allows pro-active control of water characteristics. Operates outside the aquarium where it is easy to access for cleaning and maintenance.

# 3

# Fluorescent Aquarium Lamps

Specially designed aquarium lighting (included with Roma)
GLO T8 fluorescent lighting provides essential light stimulation to fish and plants. (included with Vicenza and Venezia)
GLO T5 super high output lamps create a stunning display.

NB.Venezia 350 also uses 2 additional standard T5 light tubes.

# 4 FLWAL/AquaClear.

# Heater

Advanced heat technology in a fully submersible heater. Provides accurate readings for even heat dispersal.

# 5 NUTRAFIN

## Agua Plus

Nutrafin Aqua Plus neutralises the chlorine and chloramine in tap water to make it safe for fish to live in. It also contains a pure herbal extract, known to be calming to fish.

# 6 NUTRAFIN

# Cycle

Nutrafin Cycle is a super concentrated formula of beneficial bacteria which, when added regularly helps to quickly 'mature' the water conditions for the introduction of fish.

# 7 NUTRAFIN

# **Tropical Fish Food**

Quality food providing a balanced diet for tropical fish which also helps to enhance their vibrant colours. Nutrafin Max is formulated to provide precisely the right amount of phosphorus which helps to control algae and reduces the amount of fish wastes.

# Marina LCD Digital Thermometer An accurate, easy-to-read LCD display.

## Fluval Aquarium Care Guide Essential guide for setting up and looking after an aquarium.

\* Vicenza and Venezia only

16 designeraquariums FLUVAL www.hagen.com

**Cabinets** 

. Modern Italian styling in 2 colour options to

2 tone reversible doors allow different colour

• Drilled top for unique hidden filter connections

• Internal shelving ideal for storage of aquatic

Push release doors - streamlined style

 Sturdy construction, specially made to support the weight of an aquarium

to aquarium through base. Allows flush fitting

harmonise with modern home decor

combinations at first construction

Adjustable levelling feet\*

without handles

Fluval Venezia

# Creativity with nature

Every Fluval designer aquarium provides an ideal environment to support a living ecosystem and, for you, setting it up can be a satisfying and enjoyably creative

Depending on the kind of aquarium you want to create, there are many ways to achieve a look which reflects your own individual style using gravel, rocks, plants and fish. A minimal design with a few interesting rock shapes and a single fish species can make a stunningly simple display. Alternatively, you may want something lush and tropical to bring an exotic, opulent feel to a room.



# **GEO**system

GEOsystem is a range of aquariumfriendly decorations which pay particular attention to recreating the different kinds of native environments of wild fish. With a huge choice of decorations like sand, gravel, pebbles, rocks and driftwood; and a careful selection of fish and plant species, you can recreate a riverbed in Central America or an underwater scene from a Rift Valley lake - the possibilities are fascinating!



SOUTH ASIA

GEOsystem Extra Fine Brown River Gravel

Fish: Opaline Gourami (T. trichopterus)

Plants: M. pteropus, R. indica, C. becketti


GEOsystem Black Beach Gravel GEOsystem Driftwood

Clown Loach (B. macracanthus)


Leopard Danio (D. frankei)




GEOsystem Extra Fine White River Gravel GEOsystem Driftwood Fish: Green Discus, Cardinal Tetras Plants: E. bleheri, N. stellata and E. tenellus



3 TANGANYIKA GEOsystem Black Beach Gravel GEOsystem Grey Speckled Beach Pebbles Fish: J. ornatus





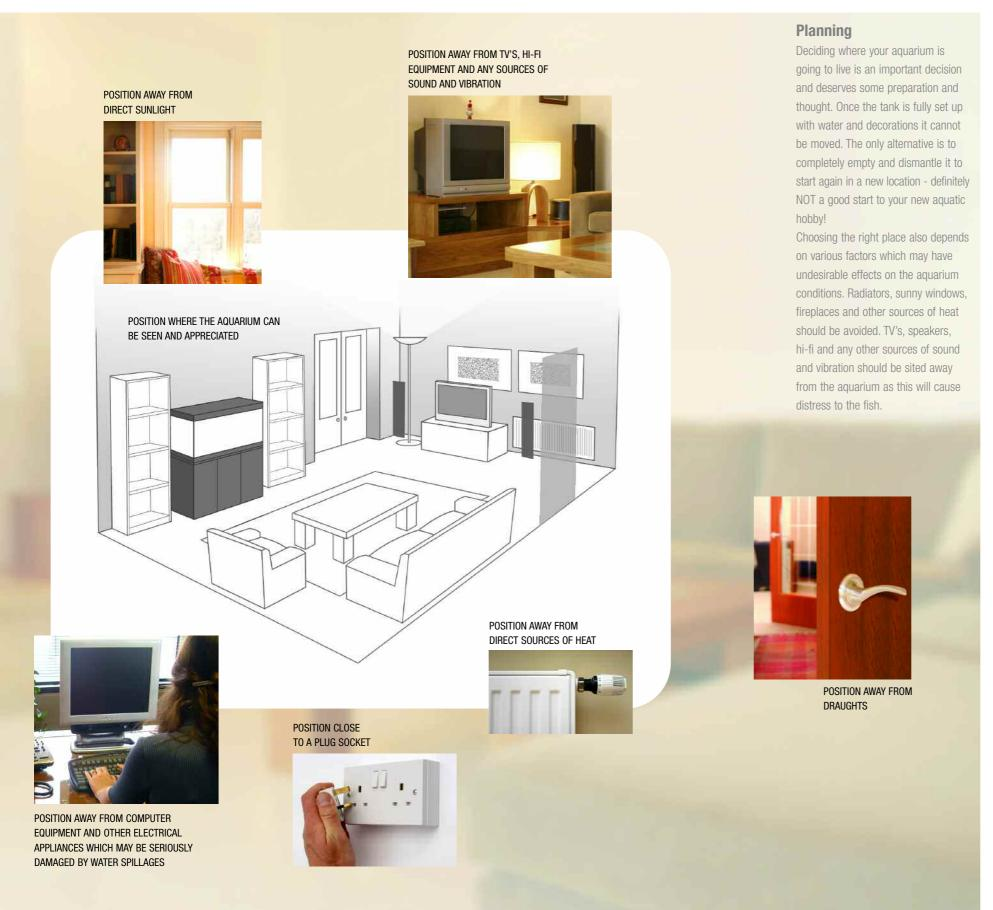




CENTRAL AMERICA GEOsystem Extra Fine White River Gravel GEOsystem Aguascape Fish: Swordtails (X. helleri), Platies (X. maculatus) Guppies (P. reticulata) Plants: E. quadricostatus, B. carolina 5 LAKE MALAWI GEOsystem Red Chocolate Pebbles GEOsystem Red Boulder Fish: M. zebra, L. trewavasae, P. aurora

www.hagen.com | designeraquariums | 19 18 designeraquariums FUVAL www.hagen.com

# Choosing the right location



# Location

Study, dining room, living room, entrance hall - wherever its final position you can be sure that your aquarium will attract interest from visitors and children. Be careful if you are considering using a conservatory - areas with temperature fluctuations are inadvisable. Don't hide it behind other furniture either- it deserves to be seen in pride of place.

Use the room planner overleaf to help work out a good position. You may want to change the existing furniture arrangement to accomodate it too.

## **Power**


Items of electrical equipment need access to mains power, so bear this in mind when choosing a site. Make sure you can reach the socket easily. Don't position too close to other electrical appliances where water spills may cause serious damage or safety hazards.

# Weight

Water is extremely heavy - around
1 kilo per litre. Even the smallest
Roma aquarium holds 90 litres around 14 stones! - and that's before
adding any gravel or rocks! Give some
thought to the flooring too - is it
strong enough to support the
combined weight of a filled aquarium
and cabinet?

20 designeraquariums FLUVAL www.hagen.com www.hagen.com

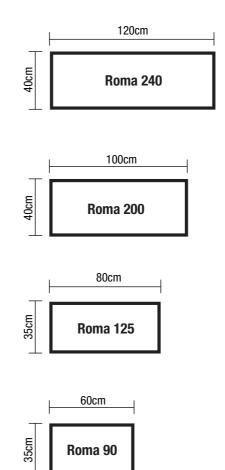
# Room Planner





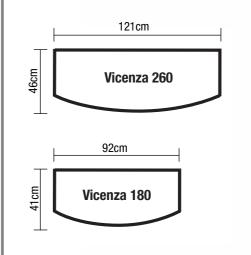


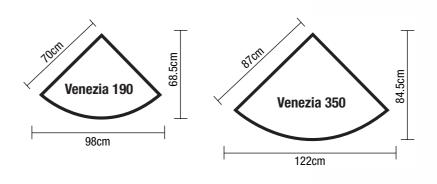




Use tracing paper or cutout the shapes to lay over the graph and indicate the dimensions of the room or area where you plan to put the aquarium.

Mark the sizes and positions of principal features including chimney breasts, alcoves, doors, windows, plug sockets and sloping ceilings and any other features which may affect the positioning of the aquarium unit.





The graph will help you to plan the location of your aquarium.

The aquarium drawings above are drawn to the same scale as the graph (one small square = 10cm (100mm) so you can work out how everything fits.

22 designeraquariums FLIVAL www.hagen.com www.hagen.com





Rolf C Hagen (UK) Ltd, California Way, Whitwood Industrial Estate, Castleford, West Yorkshire WF10 5QH. Tel: 01977 556622

MADE IN ITALY